Animate Your Name Cards









Animate the letters of your name, initials, or favorite word.

Animate Your Name Cards

Try these cards in any order:

- **Color Clicker**
- Spin
- **Play a Sound**
- **Dancing Letter**
- **Change Size**
- **Press a Key**
- **Glide Around**

scratch.mit.edu/name



scratch.mit.edu/name









2. Glue the backs together



3. Cut along the dashed line



Make a letter change color when you click it.







Animate Your Name

SCRA

Color Clicker

scratch.mit.edu/name

GET READY





Choose a letter from the Letters category.





ADD THIS CODE

when this sprite clicked

change color v effect by 25

Try different numbers.

TRY IT

Click your letter.





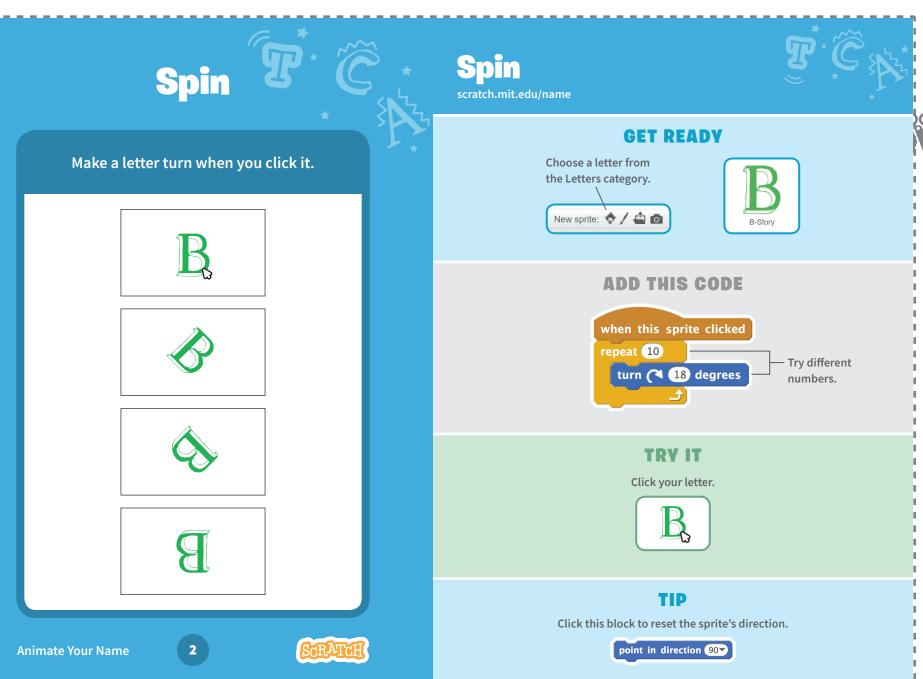




2. Glue the backs together



3. Cut along the dashed line









2. Glue the backs together



3. Cut along the dashed line



Play a Sound

scratch.mit.edu/name



Click a letter to play a sound.






QARATTAL

GET READY







Click the Sounds tab.



ADD THIS CODE

when this sprite clicked play sound guitar strum

TRY IT

Click your letter.

口)






2. Glue the backs together



3. Cut along the dashed line

Dancing Letter

Make a letter move to the beat.



Animate Your Name





Dancing Letter

scratch.mit.edu/name

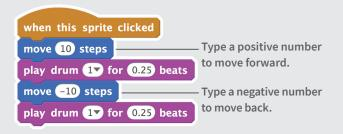
GET READY







ADD THIS CODE



TIP

You can choose any drum from the menu.









2. Glue the backs together



3. Cut along the dashed line





scratch.mit.edu/name



GET READY

Choose a letter from the Letters category.





ADD THIS CODE

when this sprite clicked
repeat 15

change size by 10 — Type a positive number to get bigger.

repeat 15

change size by -10 — Type a negative number to get smaller.

TRY IT

Click your letter.

TIP

Click this block to reset the size.



Make a letter get bigger and then smaller.









Animate Your Name

5









2. Glue the backs together



3. Cut along the dashed line





scratch.mit.edu/name



Press a key to make your letter change.









GET READY

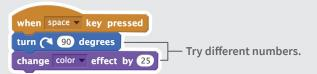








ADD THIS CODE



TRY IT

Press the **space** key.

TIP

You can choose a different key from the menu. Then press that key!



Animate Your Name

6









2. Glue the backs together



3. Cut along the dashed line



Make a letter glide smoothly from place to place.







Animate Your Name



Glide Around

scratch.mit.edu/name

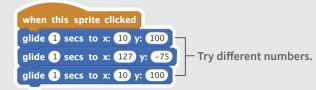
GET READY







ADD THIS CODE



TRV IT

Click your letter to start.

TIP

Drag your sprite to where you want it and then add a **glide** block to your script.



When you drag a sprite, its **x** and **y** position will update in the Blocks palette.

